

# AS Level Biology A H020/01 Breadth in biology

Sample Question Paper

# Date - Morning/Afternoon

Time allowed: 1 hour 30 minutes





· a scientific calculator



First name			
Last name			
Centre number		Candidate number	

#### **INSTRUCTIONS**

- Use black ink. You may use an HB pencil for graphs and diagrams.
- Complete the boxes above with your name, centre number and candidate number.
- Answer all the questions.
- Write your answer to each question in the space provided.
- Additional paper may be used if required but you must clearly show your candidate number, centre number and question number(s).
- Do not write in the bar codes.

#### **INFORMATION**

- The total mark for this paper is 70.
- The marks for each question are shown in brackets [ ].
- This document consists of 24 pages.

# **Section A**

# You should spend a maximum of 25 minutes on this section.

Answer **all** the questions.

1	Youn	g mammals receive antibodies in their mother's milk.	
	This i	s an example of which type of immunity?	
	A	artificial active immunity	
	В	artificial passive immunity	
	C	natural active immunity	
	D	natural passive immunity	
	Your	answer	[1]
2	Whic	h of the following descriptions is correct?	
	A	Vaccination gives long-term protection, immunisation gives short-term protection.	
	В	Vaccination involves injection of antigenic material and immunisation is the process of developing immunity.	
	C	Vaccination involves injection of antigenic material, immunisation is injection of antibodies	S.
	D	Vaccination and immunisation have the same meaning.	
	Your	answer	[1]
3	When	you listen to a human heartbeat through a stethoscope you can hear a two stage 'lub-dub'	
	Whic	h of the following causes the first 'lub' component?	
	A	closing of the atrioventricular valves	
	В	sound of blood rushing into the atria	
	C	sound of blood rushing into the ventricles	
	D	closing of semilunar valves	
	Your	answer	[1]

4	Zinc ions	are necessary	for the enz	yme carbonic	anhydrase	to work

Which statement correctly describes the nature and function of zinc ions in their interaction with carbonic anhydrase?

- **A** inorganic ions and coenzymes
- **B** vitamins and prosthetic groups
- C inorganic ions and prosthetic groups
- **D** vitamins and coenzymes

Your answer	[1]
-------------	-----

- 5 Which formula would you use to estimate the volume of a neutrophil?
  - $\mathbf{A} \qquad 4\boldsymbol{p}r^2$
  - $\mathbf{B}$  2D
  - $\mathbf{C} \qquad pr^2h$
  - $\mathbf{D} \qquad \frac{4}{3} \rho r^3$

Your answer	[1]

**6** Three types of microscope are listed below.

Select the row that shows the correct use for each type of microscope.

	Type of microscope and what it is used to observe			
	Light microscope	Transmission electron microscope	Laser scanning confocal microscope	
A	an object at a certain depth within a cell	cell surfaces	organelles	
В	an object at a certain depth within a cell	cell surfaces	whole cells and tissues	
С	whole cells and tissues	organelles	cell surfaces	
D	whole cells and tissues	organelles	an object at a certain depth within a cell	

Your answer	[1]

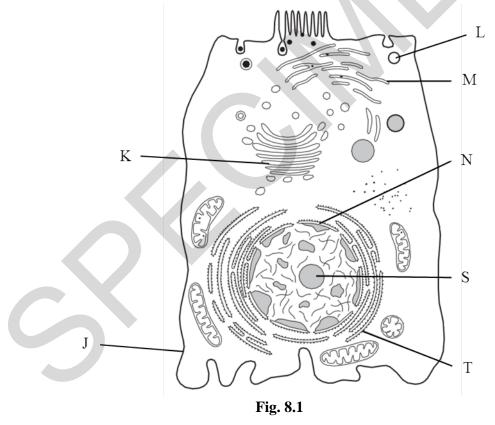
7 Cyanobacteria are photoautotrophs and fossil records confirm their existence 3.5 billion years ago.

Which row describes the structure of cyanobacteria?

		Feature				
	Nucleus	Circular DNA	Mitochondria	Ribosomes	Chloroplast	Cell wall
A	ü		ü		ü	
В			ü		ü	ü
С	ü	ü		ü		
D		ü		ü		ü

Your answer [1]

## **8** Fig. 8.1 shows an animal cell.



Which option describes the correct sequence of organelles involved during the production and secretion of a protein from this cell?

**A** S, K, L, J **B** T, K, L, J **C** T, M, L, J **D** S, T, K, L

Your answer [1]

### **9** A length of DNA has the base sequence AATCGCGGTCGCTCA.

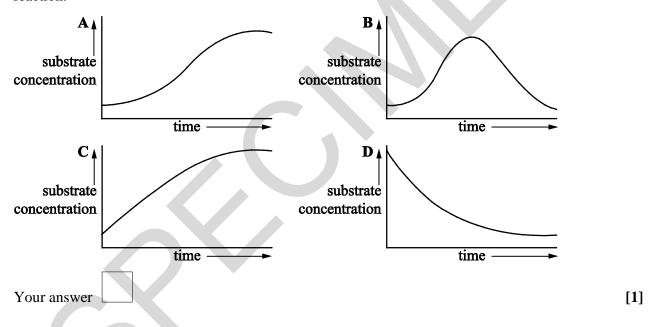
Select the row that shows the correct complementary DNA strand and the sequence of mRNA made during transcription of the DNA sequence above.

	Complementary DNA sequence	mRNA sequence
A	AATCGCGGTCGCTCA	UUAGCGCCAGCGAGU
В	TTAGCGCCAGCGAGT	UUAGCGCCAGCGAGU
C	TTAGCGCCAGCGAGT	TTAGCGCCAGCGAGT
D	TTAGCGCCAGCGAGT	AAUCGCGGUCGCUCA

Your answer [1]

### 10 A group of students monitored the **substrate** concentration during an enzyme-controlled reaction.

Select the graph that correctly shows how the substrate concentration changes during the course of the reaction.



11 There are two types of nuclear division, mitosis and meiosis. Meiosis incorporates two divisions of the nucleus.

Which table shows the correct results of nuclear division?

 $\mathbf{A}$ 

	Genetic variation	Reduction division
Mitosis	û	û
Meiosis 1	ü	ü
Meiosis 2	û	û

 $\mathbf{C}$ 

	Genetic variation	Reduction division
Mitosis	û	ü
Meiosis 1	ü	û
Meiosis 2	ü	ü

В

	Genetic variation	Reduction division
Mitosis	û	û
Meiosis 1	ü	ü
Meiosis 2	ü	û

D

	Genetic variation	Reduction division
Mitosis	û	û
Meiosis 1	Ü	ü
Meiosis 2	û	ü

Your answer			[1]

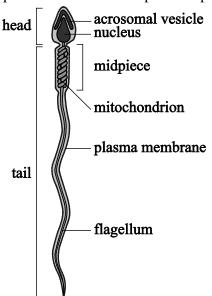
- 12 The following events occur when carbon dioxide enters an erythrocyte in a capillary.
  - 1. Hydrogencarbonate ions diffuse into the plasma from the erythrocyte.
  - 2. Dissociation of carbonic acid.
  - 3. Carbon dioxide reacts with water forming carbonic acid.
  - 4. Chloride ions diffuse into erythrocyte from plasma.

In which sequence do they occur?

	First step —			→ Final step
A	2	4	1	3
В	3	2	1	4
С	3	1	4	2
D	2	3	4	1

Your answer \[		[1]

13 Sperm cells are an example of a specialised cell.



Which statement correctly describes one specialisation of a sperm cell?

- A tail contains flagellum which generates ATP
- **B** head contains chromosomes in homologous pairs
- C acrosome contains enzymes to digest outer portion of egg
- **D** midpiece contains mitochondria which enter egg

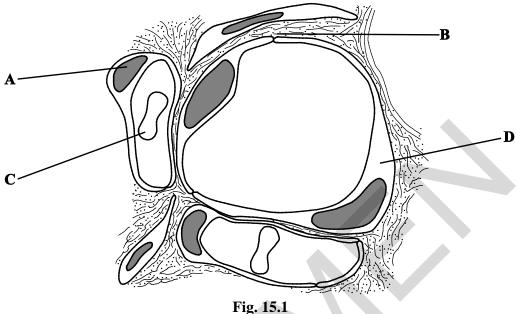
Your answer [1]

- Which of the following statements correctly describes the mechanism behind water movement between plasma and tissue fluid at the venule end of a capillary?
  - **A** The hydrostatic pressure is greater than the oncotic pressure so water moves out of the capillary.
  - **B** The hydrostatic pressure is greater than the oncotic pressure so water moves into the capillary.
  - C The oncotic pressure is greater than the hydrostatic pressure so water moves out of the capillary.
  - **D** The oncotic pressure is greater than the hydrostatic pressure so water moves into the capillary.

Your answer [1]

Emphysema is a chronic respiratory disease where elastase is produced by phagocytes in the lungs, **15** which breaks down lung tissue. This means that a person with emphysema cannot fully exhale.

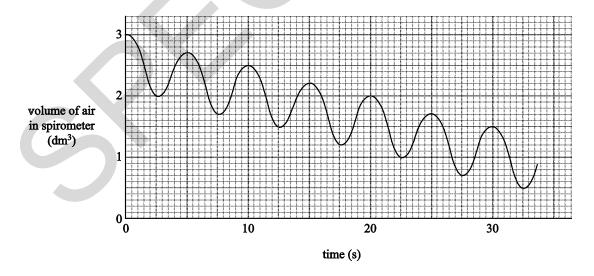
Fig. 15.1 is a diagram of a small section of a healthy lung.



Which label shows the area of lung tissue that is broken down by elastase?

Your answer [1]

The following spirometer trace shows the results of an experiment. Soda lime was used to extract **16** carbon dioxide from exhaled air.



What is the rate of oxygen consumption in the experiment?

 $5.0 \text{ dm}^3 \text{ min}^{-1}$  $3.0 \, \mathrm{dm^3 \, min^{-1}}$  $1.0 \, \mathrm{dm}^3$ В D 12 breaths min<sup>-1</sup> A

Your answer [1]

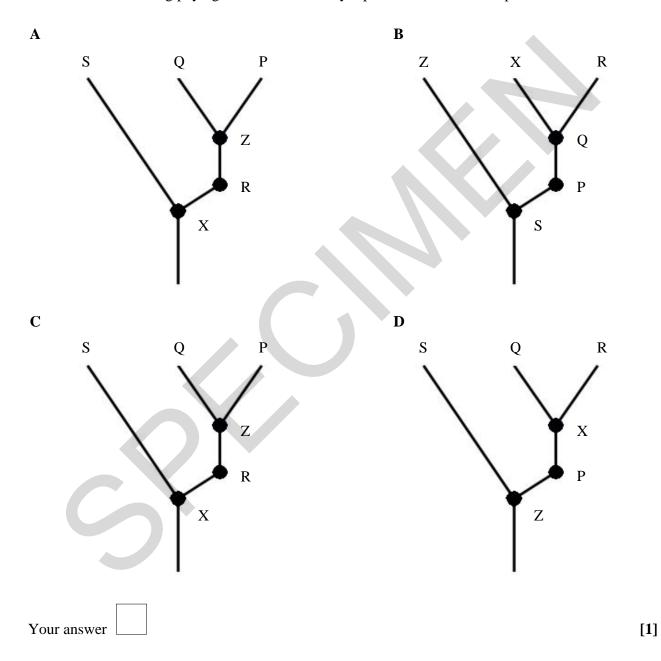
### 17 Q, P, R and S are related species of organisms.

Species X is an extinct recent common ancestor of species Q and R.

X, Q and R all evolved from species P.

Species S is the least related to the others, with extinct species Z being its most recent phylogenetic link to the other species.

Which of the following phylogenetic trees correctly represents the relationships described above?



18	Which of the following formulae of fatty acids represents a saturated fatty acid?		
	<b>Statement 1:</b>	Palmitic acid, C <sub>15</sub> H <sub>31</sub> COOH	
	<b>Statement 2:</b>	Oleic acid, C <sub>17</sub> H <sub>33</sub> COOH	
	<b>Statement 3:</b>	Linoleic acid, C <sub>17</sub> H <sub>31</sub> COOH	
	<b>A</b> 1, 2 and 3	3	
	<b>B</b> Only 1 ar	nd 2	
	C Only 2 ar	nd 3	
	<b>D</b> Only 1		
	Your answer	[1]	
19	•	luced by a metabolic pathway binds to the initial enzyme in the pathway. The chemical yme at a site away from the active site and inhibits the enzyme action.	
	Which of the fol	lowing statements about the mode of action of the chemical is/are correct?	
	Statement 1:	It is an end product inhibitor.	
	<b>Statement 2:</b>	It is a competitive inhibitor.	
	<b>Statement 3:</b>	It binds to the allosteric site of the enzyme.	
	<b>A</b> 1, 2 and 3	3	
	<b>B</b> Only 1 ar	nd 2	
	C Only 1 ar	nd 3	
	<b>D</b> Only 1		
	Your answer	[1]	

20 The following statements refer to the movement of water from the cortex of the root into the xylem.

Which of the following statements is/are true?

**Statement 1:** Most of the water moves across the root cortex by the apoplast pathway.

**Statement 2:** At the endodermis water has to enter the symplast pathway.

**Statement 3:** Casparian strips in the endodermis contain the chemical lignin.

**A** 1, 2 and 3

**B** Only 1 and 2

C Only 1 and 3

**D** Only 1

Your answer [1]

### **Section B**

# Answer **all** the questions.

(a) Glucose can be moved into cells by facilitated diffusion using proteins called GLUT proteins. These

21	Transmembrane	proteins are	involved	l in the	transport of sugars	across the plasma n	nembrane.
----	---------------	--------------	----------	----------	---------------------	---------------------	-----------

(i)	Explain why facilitated diffusion via GLUT proteins requires no metabolic energy.
,	
( <b>ii</b> )	Glucose can also be absorbed by an active process which requires metabolic energy.
(11)	What is the immediate source of this energy in cells?
(iii)	Explain why glucose cannot pass through a cell membrane by simple diffusion.

[2]

**(b)** A student investigated the effect of alcohol on the permeability of membranes in plant cells. The student wanted to find the minimum concentration of alcohol at which all the cells became permeable to the stain Evans Blue. Evans Blue stains the nucleus of the cell.

The student followed this method:

- The student placed samples of onion epidermis into different concentrations of ethanol.
- After five minutes a few drops of Evans Blue stain was added to each sample.
- After a further five minutes, the samples were viewed using a light microscope.
- The student observed 20 cells and recorded how many contained a blue nucleus.

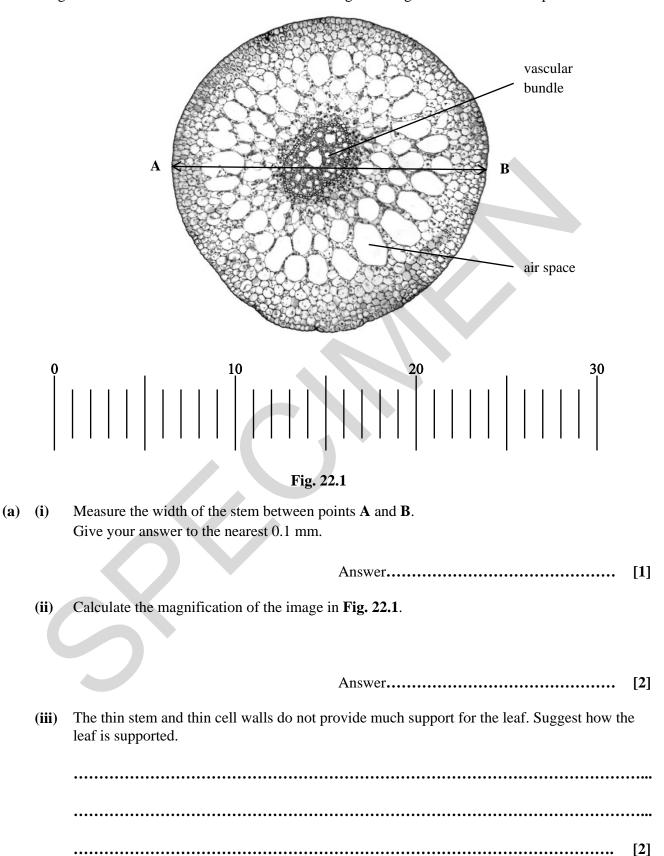
**Table 21.1** shows the student's results.

<b>Concentration of ethanol</b>	Number of cells with	% cells with blue
(%)	a blue nucleus	nucleus
0	1	5
10	4	20
20	16	80
30	20	100
40	20	100

**Table 21.1** 

(i)	Identify <b>one</b> limitation of the method the student followed.	
		[1]
(ii)	On evaluating the results the student decided to use a narrower range of ethanol concentrations.	
	Suggest what range of ethanol concentrations the student should use and give a reason for choice.	your
		[2]
(iii)	How would using a narrower range of alcohol concentrations improve the investigation?	
		•••••
		[1]

**22 Fig. 22.1** shows a transverse section of the stem of a typical pondweed viewed using a  $\times 10$  objective lens. Part of a graticule is shown below the stem. The markings on the graticule are 0.1 mm apart.



(b) A student was asked to view cells from the phloem in transverse section using a high power objective lens. **Fig. 22.2** shows two diagrams of phloem tissue.

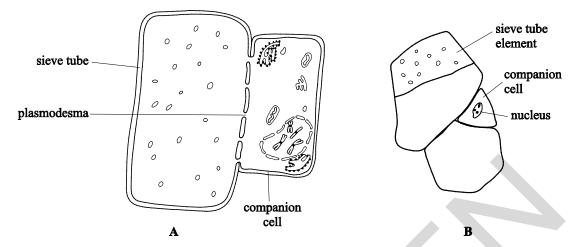


Fig. 22.2

(i)	Which diagram is the more accurate representation of what the student could see?	
	Justify your decision using <b>two</b> separate features of the diagrams.	
		••••
		•••••
		•••••
		[2]
		[=]
(ii)	State what is meant by the <i>resolution</i> of a microscope.	
		•••••
		[1]

(iii) The slide viewed to draw the diagrams in Fig. 22.2 had been stained.

Table 22.1 shows a list of stains and the cell feature that can be stained.

Stain	Cell feature stained
Nile blue	nuclei
eosin	cytoplasm
Sudan red	cell membrane
iodine	starch

**Table 22.1** 

Which stain had the student used? Explain your answer.	
	[21

23	The thing	concept of molecules with complementary shapes can be used to explain many processes in living gs.				
	(a)	Con	aplete the following passage about the mechanism of enzyme action.			
		Enz	ymes are proteins which speed up the rate of biological reactions. They form an			
			by binding to their substrate at a site known as	the		
			structure of the protein molecule. This means the	ıat		
		each	n enzyme can bind to only one type of substrate molecule.			
		This	s is explained by the lock and key hypothesis. In an alternative hypothesis, the binding site			
		char	nges shape to fit more closely around the substrate molecule. This is called the			
			hypothesis. This hypothesis can help to explain			
		how	enzymes enable reactions to occur at lower temperatures by reducing the			
			required for the reaction to occur.			
	(b)	(b) Another molecule that relies on a specific shape to bind to a specific compound is at Fig. 23.1 shows the generalised structure of an antibody.				
		<b>(*)</b>	Fig. 23.1			
		(i)	Draw a ring on <b>Fig. 23.1</b> to show a part of the molecule that has a shape complementary to shape of an antigen.			
		(ii)	The component labelled $\mathbf{Y}$ on the antibody is a bond.	[1]		
			State what type of bond is found here and give its function.			
				••••		
				[2]		

(c) Lupus is an autoimmune disease. Lupus occurs when nuclear proteins are exposed and the immune

	system makes antibodies against these proteins. As a result the proteins clump together. These clumps stick to surfaces such as the blood vessel walls and cause fatigue, joint pain and skin rashes.						
	(i)	What is meant by the term <i>autoimmune disease</i> ?					
			•••••				
			•••••				
			 [2]				
	(ii)	Suggest why antibodies specific to nuclear proteins are not normally made.	[-]				
			[1]				
( <b>d</b> )	Scie	ntists often use natural substances to help them develop specific new medicines.	,				
	State	e two possible sources of such natural substances.					
	••••						
			[2]				

24	(a)		The cassowary is a large, flightless bird found in the rainforest in parts of Australia. It feeds mainly on fruit. The seeds of the fruit are deposited on the rainforest floor.				
		<b>(i)</b>	The cassowary is known as a <i>keystone species</i> . This means it is important for the survival of other species.				
			Suggest what role the cassowary plays in the survival of other species.				
			[1]				
		(ii)	The cassowary needs to be conserved for ecological reasons.				
			State <b>two</b> other reasons for maintaining biodiversity.				
			1				
			2				
	(b)	Man mon	mountain gorilla is an endangered species with as few as 880 individuals surviving in the wild. y of the animals have been 'habituated' to human contact. The health of these animals is itored and medical assistance is given when necessary. Animals that are not habituated are y visited.				
		<b>(i)</b>	Suggest one advantage <b>and</b> one disadvantage of keeping some gorilla families that have not been habituated.				
			[2]				

(ii) The gorilla population in one area, Virunga, has been regularly monitored (**Table 24.1**). The data have been collected by indirect methods such as collecting dung samples at nest sites. However, DNA analysis of another gorilla population suggests that estimates made by these indirect methods may be up to 6% inaccurate.

Year	Population in Virunga
1981	254
1989	320
2003	380
2010	480

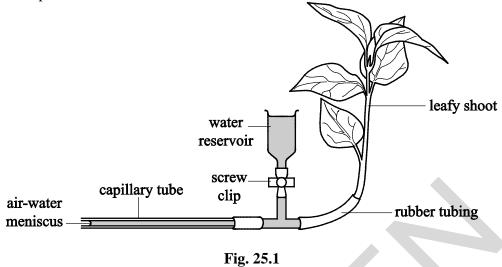
**Table 24.1** 

Calculate the mean annual	percentage rate	of growth	of the	gorilla p	oopulation	in	Virunga
between 1981 and 2010.							

Show your working.

	Answer% [2]
(iii)	In 1993 the Rio Convention on Biodiversity came into force. In 2010, one conservationist commented that the Rio Convention had had a real effect on the gorilla population.
	Use the information above to evaluate the effect that the Rio Convention on Biodiversity has had on the gorillas in Virunga.
	[3]

#### 25 Fig. 25.1 shows a potometer.



(a) A student used this apparatus to investigate the role of stomata in transpiration. The student noted the position of the air—water meniscus each minute for five minutes.

The student then covered the underside of one of the leaves in petroleum jelly before repeating the measurements. This was continued until the undersides of all the leaves had been covered. **Table 25.1** shows the results.

Number of leaves	Position of meniscus (mm) at							
with undersides covered in petroleum jelly	0 min	1 min	2 min	3 min	4 min	5 min		
0	0	23	44	65	84	102		
1	0	20	40	58	77	95		
2	0	16	31	47	61	76		
3	0	11	23	37	50	62		
4	0	9	17	24	32	40		
5	0	6	11	16	22	28		

**Table 25.1** 

The student presented these results as a graph. Fig. 25.2 shows the graph.

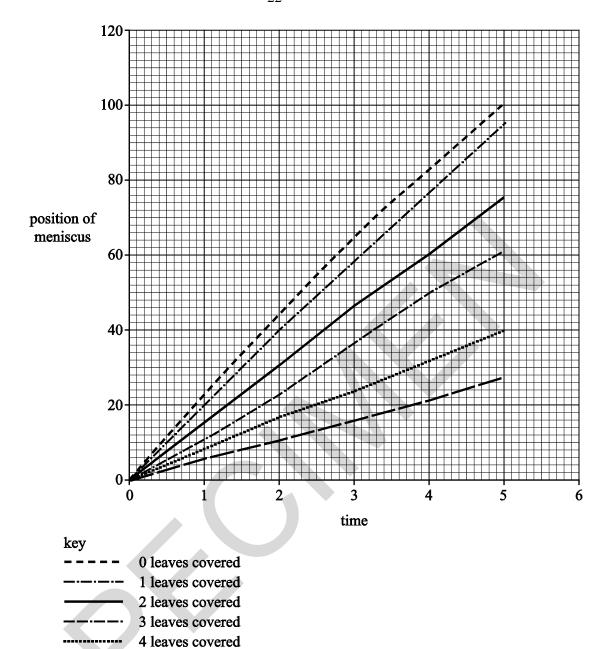


Fig. 25.2

(i) State two different types of information the student has missed from the graph.

5 leaves covered

......[2]

(ii)	Use the graph to calculate the minimum rate of transpiration.
	Show your working.

	Answermm min <sup>-1</sup>	[2]
( <b>b</b> )	Suggest how water is being lost from the cut stem when all the leaves have been treated with petroleum jelly.	
		[2]
(c)	Suggest <b>two</b> possible sources of error in this investigation.	

END OF QUESTION PAPER



Copyright Information:

Q8: Drawing of animal cell © OCR copyright

Q17: Drawing of phylogenetic tress © OCR copyright

Q22: Picture of pond weed © Dr Keith Wheeler/Science photo library http://www.sciencephoto.com/

OCR is committed to seeking permission to reproduce all third-party content that it uses in the assessment materials. OCR has attempted to identify and contact all copyright holders whose work is used in this paper. To avoid the issue of disclosure of answer-related information to candidates, all copyright acknowledgements are reproduced in the OCR Copyright Acknowledgements booklet. This is produced for each series of examinations and is freely available to download from our public website (www.ocr.org.uk) after the live examination series.

If OCR has unwittingly failed to correctly acknowledge or clear any third-party content in this assessment material, OCR will be happy to correct its mistake at the earliest possible opportunity.

For queries or further information please contact the Copyright Team, First Floor, 9 Hills Road, Cambridge CB2 1GE.

OCR is part of the Cambridge Assessment Group; Cambridge Assessment is the brand name of University of Cambridge Local Examinations Syndicate (UCLES), which is itself a department of the University of Cambridge.



...day June 20XX-Morning/Afternoon

AS Level Biology A H020/01 Breadth in biology

**SAMPLE MARK SCHEME** 

**Duration:** 1 hour 30 minutes

MAXIMUM MARK 70

This document consists of 12 pages

#### MARKING INSTRUCTIONS

#### PREPARATION FOR MARKING

#### **SCORIS**

- 1. Make sure that you have accessed and completed the relevant training packages for on-screen marking: scoris assessor Online Training; OCR Essential Guide to Marking.
- 2. Make sure that you have read and understood the mark scheme and the question paper for this unit. These are posted on the RM Cambridge Assessment Support Portal <a href="http://www.rm.com/support/ca">http://www.rm.com/support/ca</a>
- 3. Log-in to scoris and mark the **required number** of practice responses ("scripts") and the **required number** of standardisation responses.

YOU MUST MARK 10 PRACTICE AND 10 STANDARDISATION RESPONSES BEFORE YOU CAN BE APPROVED TO MARK LIVE SCRIPTS.

#### **MARKING**

- 1. Mark strictly to the mark scheme.
- 2. Marks awarded must relate directly to the marking criteria.
- 3. The schedule of dates is very important. It is essential that you meet the scoris 50% and 100% (traditional 50% Batch 1 and 100% Batch 2) deadlines. If you experience problems, you must contact your Team Leader (Supervisor) without delay.
- 4. If you are in any doubt about applying the mark scheme, consult your Team Leader by telephone, email or via the scoris messaging system.

- Work crossed out:
  - a. where a candidate crosses out an answer and provides an alternative response, the crossed out response is not marked and gains no marks
  - b. if a candidate crosses out an answer to a whole question and makes no second attempt, and if the inclusion of the answer does not cause a rubric infringement, the assessor should attempt to mark the crossed out answer and award marks appropriately.
- 6. Always check the pages (and additional objects if present) at the end of the response in case any answers have been continued there. If the candidate has continued an answer there then add a tick to confirm that the work has been seen.
- 7. There is a NR (No Response) option. Award NR (No Response)
  - if there is nothing written at all in the answer space
  - OR if there is a comment which does not in any way relate to the question (e.g. 'can't do', 'don't know')
  - OR if there is a mark (e.g. a dash, a question mark) which isn't an attempt at the question.

Note: Award 0 marks – for an attempt that earns no credit (including copying out the question).

- 8. The scoris **comments box** is used by your Team Leader to explain the marking of the practice responses. Please refer to these comments when checking your practice responses. **Do not use the comments box for any other reason.** 
  - If you have any questions or comments for your Team Leader, use the phone, the scoris messaging system, or email.
- 9. Assistant Examiners will send a brief report on the performance of candidates to their Team Leader (Supervisor) via email by the end of the marking period. The report should contain notes on particular strengths displayed as well as common errors or weaknesses. Constructive criticism of the question paper/mark scheme is also appreciated.

# 10. Annotations

Annotation	Meaning
DO NOT ALLOW	Answers which are not worthy of credit
IGNORE	Statements which are irrelevant
ALLOW	Answers that can be accepted
()	Words which are not essential to gain credit
	Underlined words must be present in answer to score a mark
ECF	Error carried forward
AW	Alternative wording
ORA	Or reverse argument

#### 11. Subject-specific Marking Instructions

#### **INTRODUCTION**

Your first task as an Examiner is to become thoroughly familiar with the material on which the examination depends. This material includes:

- · the specification, especially the assessment objectives
- the question paper
- the mark scheme.

You should ensure that you have copies of these materials.

You should ensure also that you are familiar with the administrative procedures related to the marking process. These are set out in the OCR booklet **Instructions for Examiners**. If you are examining for the first time, please read carefully **Appendix 5 Introduction to Script Marking: Notes for New Examiners**.

Please ask for help or guidance whenever you need it. Your first point of contact is your Team Leader.

# Section A

Question	Answer	Marks	Guidance
1	D	1	
2	В	1	
3	A	1	
4	С	1	
5	D	1	
6	D	1	
7	D	1	
8	В	1	
9	В	1	
10	D	1	
11	В	1	
12	В	1	
13	С	1	
14	D	1	
15	В	1	
16	В	1	
17	D	1	
18	D	1	
19	С	1	
20	В	1	
	Total	20	

# Section B

Q	uesti	on	Answer	Marks	Guidance
21	21 (a) (i)		particles have (their own) kinetic energy <b>ü</b> (movement) down concentration gradient <b>ü</b>	2	ALLOW glucose for particles. ALLOW from high(er) concentration to low(er) concentration.
		(ii)	ATP ü	1	ALLOW adenosine triphosphate.
		(iii)	phospholipids act as a barrier <b>ü</b> (glucose) molecules too large <b>ü</b>	2	ALLOW (glucose) not soluble in phospholipid bilayer because of polar –OH groups for 2 marks.
	(b)	(i)	one from volume of ethanol not given <b>ü</b> same onion / size of onion epidermis / position of epidermis in onion not stated <b>ü</b>	1	
		(ii)	20–30% <b>ü</b> lowest concentration must be between 20 and 30% <b>ü</b>	2	idea that 100% blue nuclei is not reached at 20% but is reached at 30%
		(iii)	idea of more accurate determination of permeability ü	1	
			Total	9	

Question		on	Answer	Marks	Guidance
22	(a)	(i)	1.7 mm <b>ü</b>	1	
		(ii)	× 50 üü	2	ALLOW 1 mark for correct working e.g. 80/1.6 ALLOW answer in the range of 48–51
		(iii)	air spaces give buoyancy <b>ü</b> supported by (surrounding) water <b>ü</b>	2	
	(b)	(i)	B comment about detail of organelles ü	2	No Mark for identification of B e.g. light microscope would not allow nuclear pores / ribosomes / endoplasmic reticulum / plasmodesmata to be seen.
			comment about shapes of cells ü		e.g. sieve tube elements are angular / hexagonal.
		(ii)	the ability to, see more detail / separate two objects ü	1	
		(iii)	Nile blue <b>ü</b> to increase contrast / to make nuclei visible / to show no nuclei in sieve tubes <b>ü</b>	2	
			Total	10	

Q	Question		Answer	Marks	Guidance
23	(a)		enzyme-substrate complex ü active site ü tertiary ü induced fit ü activation energy ü	5	
	(b)	(i)	ring drawn around variable region ü	1	ALLOW
		(ii)	disulfide <b>ü</b> to hold polypeptides/light chain and heavy chain together <b>ü</b>	2	
	(c)	(i)	abnormal immune response <b>ü</b> against tissues normally in the body <b>ü</b>	2	
		(ii)	nuclear proteins normally, hidden in nucleus / not exposed to tissue fluids ü	1	
	(d)		plants <b>ü</b> microorganisms <b>ü</b>	2	<b>ALLOW</b> named examples, e.g. St John's Wort, frog skin, <i>Penicillium</i> , etc.
			Total	13	

Q	Question		Answer	Marks	Guidance
24	(a)	(i)	seed dispersal <b>ü</b>	1	
		(ii)	(named) economic reason <b>ü</b> (named) aesthetic reason <b>ü</b>	2	
	(b)	(i)	advantage: exhibit natural behaviour / less likely to catch disease from humans ü  disadvantage: poaching more likely / could be wiped out by disease / more difficult to count ü	2	Must give one advantage and one disadvantage.
		(ii)	3.1 (%) <b>üü</b>	2	ALLOW one mark if calculation correct but final figure incorrect e.g. (480 – 254) / 254 x 100 / 29 =  ALLOW 3% or 3.07%
		(iii)	three from no evidence of causal effect <b>ü</b> the data may be inaccurate as a result of, indirect methods used / unhabituated animals hard to find <b>ü</b> annual growth rate higher after 1993 <b>ü</b> 3.2% (per year) before 1993 against 3.8% after 1993 <b>ü</b> figures may not be accurate due to collection technique <b>ü</b>	3	
			Total	10	

Q	Question		Answer	Marks	Guidance
25	(a)	(i)	two from units on axes ü plotted points ü title ü	2	
		(ii)	= 5.25 (mm min <sup>-1</sup> ) <b>üü</b>	2	ALLOW answer in range 5.0 to 6.0 (mm min <sup>-1</sup> )  ALLOW one mark for correct working if final answer incorrect e.g. 21 – 0  4
	(b)		evaporation <b>ü</b> from upper leaf surfaces <b>ü</b>	2	
	(c)		two from not all lower leaf surface covered <b>ü</b> leaks in apparatus <b>ü</b> shoot not cut under water <b>ü</b> error in reading position of meniscus <b>ü</b>	2	e.g. seal around the plant is not airtight.
			Total	8	

# **BLANK PAGE**

